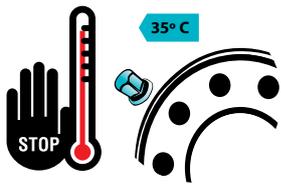


# Cleaning Dura-Bright® wheels



1.



Allow wheels to cool below 35° C  
Remove nut covers.

2.



Rinse the wheel with water to prevent  
scratching and erosion.

3.



Mix water with a mild detergent or  
use undiluted Dura-Bright® Wheel  
Wash.

4.



Clean the wheel with a soft brush.

5.



Rinse with water.



Before

After

## Watch the video



[youtu.be/QU9ggcm8HhI](https://youtu.be/QU9ggcm8HhI)

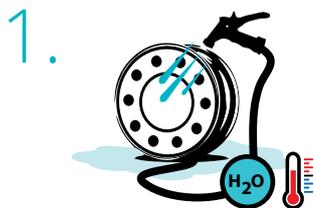
Or look for "How to clean Dura-Bright® Alcoa® Wheels"

## Dura-Bright® Wheel Wash

- Helps to prevent the build-up of brake dust and oxidation
- No risk of damaging wheels with harsh chemicals
- No need to dilute
- Suitable for all Dura-Bright® generations
- Economic in use



# Cleaning LvL ONE<sup>®</sup>, Polished and Brushed wheels



Rinse the wheel with water to prevent scratching and erosion; preferably with a high pressure cleaner.



Pour a quantity of ALclean into a bucket and dilute with 1, 2 or 3 parts of water.



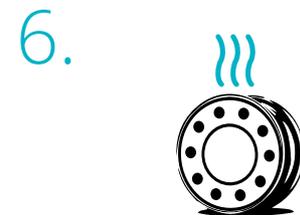
Recommended quantities:  
 1. for difficult spots  
 2. for medium pollution  
 3. for regular use  
 4. for frequent use



Gently brush ALclean onto the wheel.



Rinse with clean water. Repeat these steps if needed.



Dry the wheel.

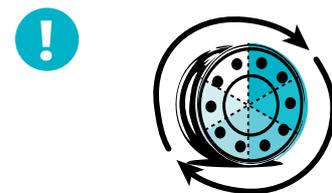
## LvL ONE<sup>®</sup> and Polished wheels



Continue by applying a small amount of ALpolish.



Spread it evenly over the wheel using a moist cloth and polish the wheel.



Repeat steps 7 and 8 section by section to prevent the polish from drying out.

## Cleaning Products for Alcoa<sup>®</sup> Wheels

### ALclean

- Removes oxidation, disk brake dust, salt spray and road grime
- Use for Brushed, Mirror Polished and LvL ONE<sup>®</sup> finishes

### ALpolish

- Restore and maintain the shine of Mirror Polished, LvL ONE<sup>®</sup> Alcoa<sup>®</sup> Wheels
- Use after ALclean

### ALbrush2

- A premium quality brush with a rubber edge to protect wheels from getting damaged during cleaning



For additional information on cleaning and maintenance see section 'Care and Maintenance' of the Service Manual for Alcoa<sup>®</sup> Wheels.

Here you can buy

